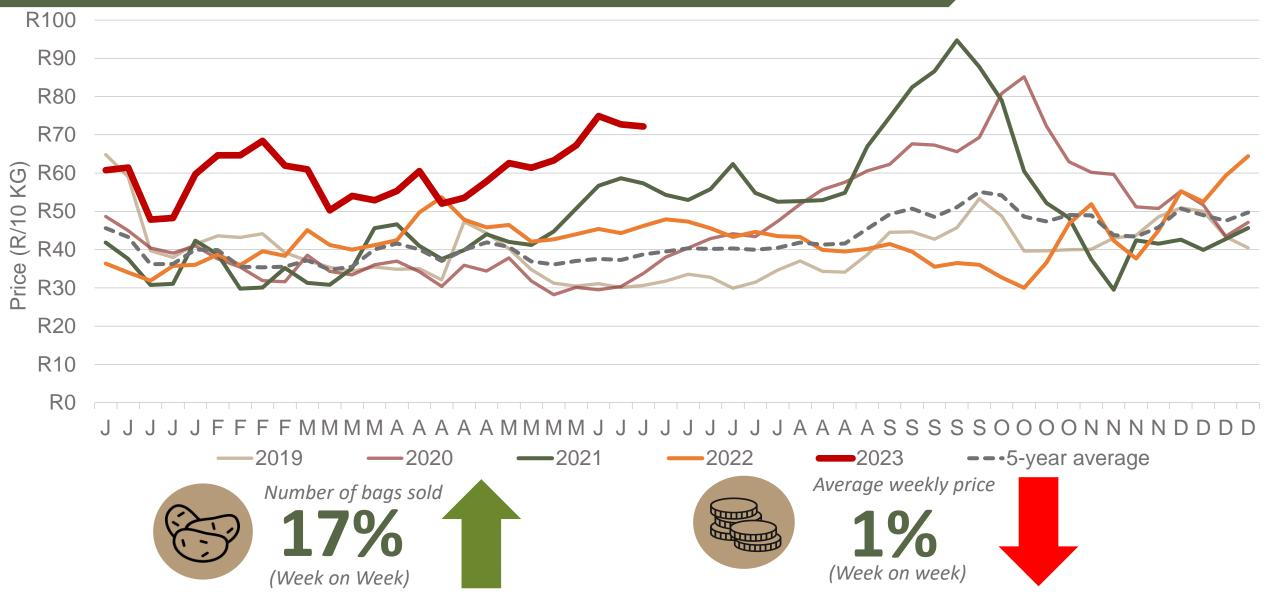


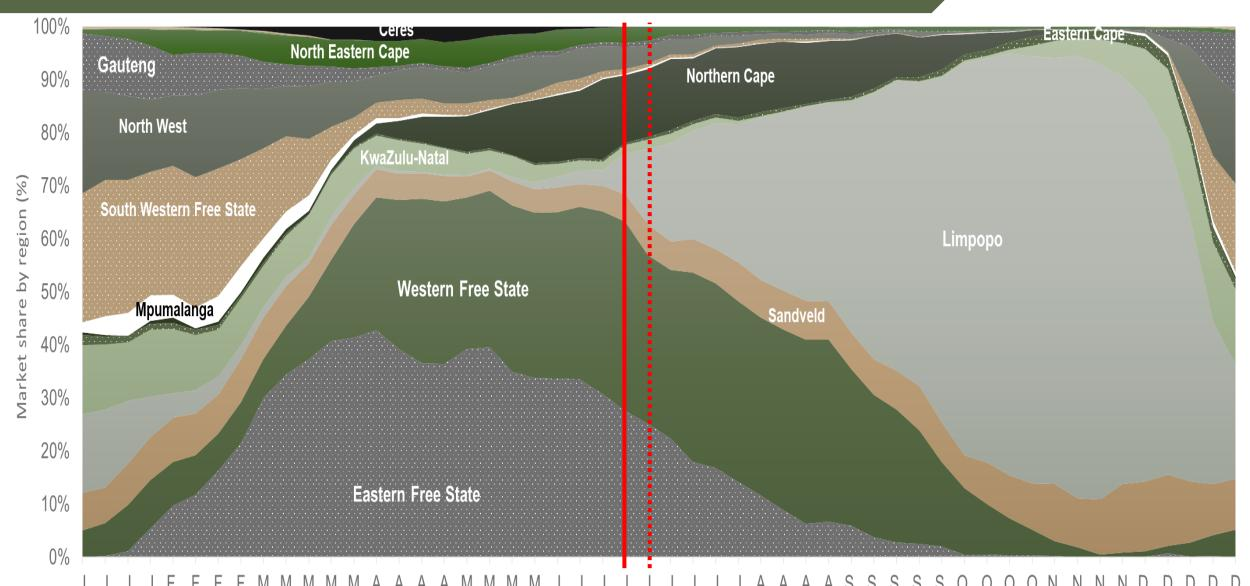
Average weekly price – all markets & all classes





Market share of regions on fresh produce markets





Cumulative total number of 10 kg bags sold on markets: First 25 weeks of the year 2023

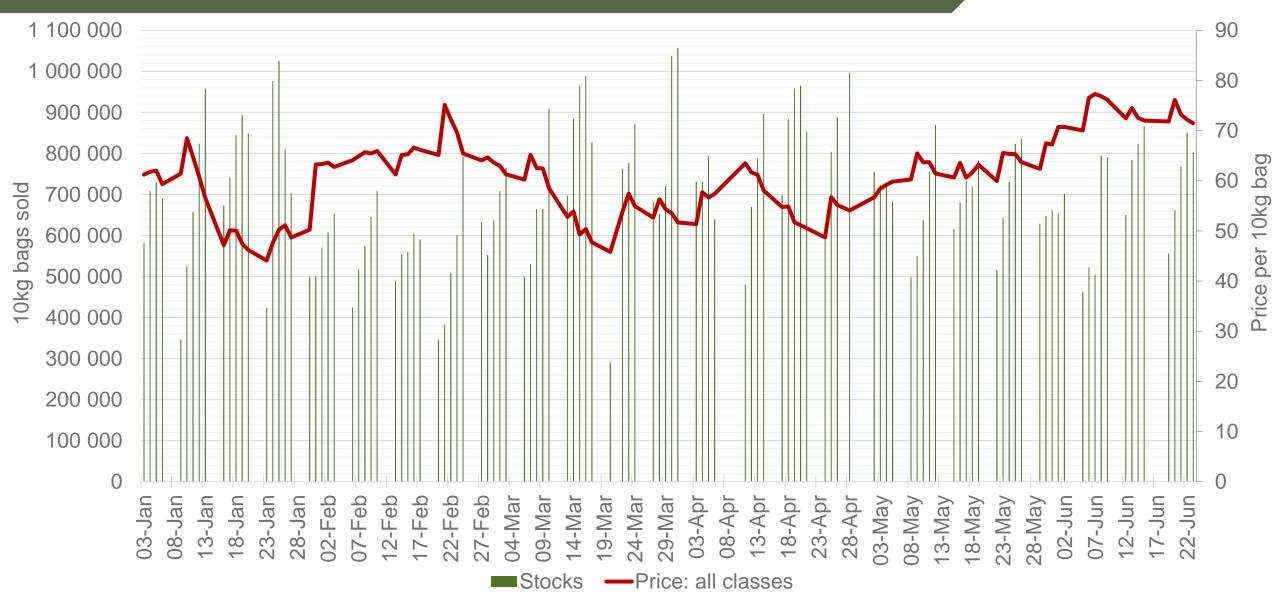




Sold 5 588 323 bags less than the 5-year average (2018 to 2022) of the first twenty-five weeks of each year

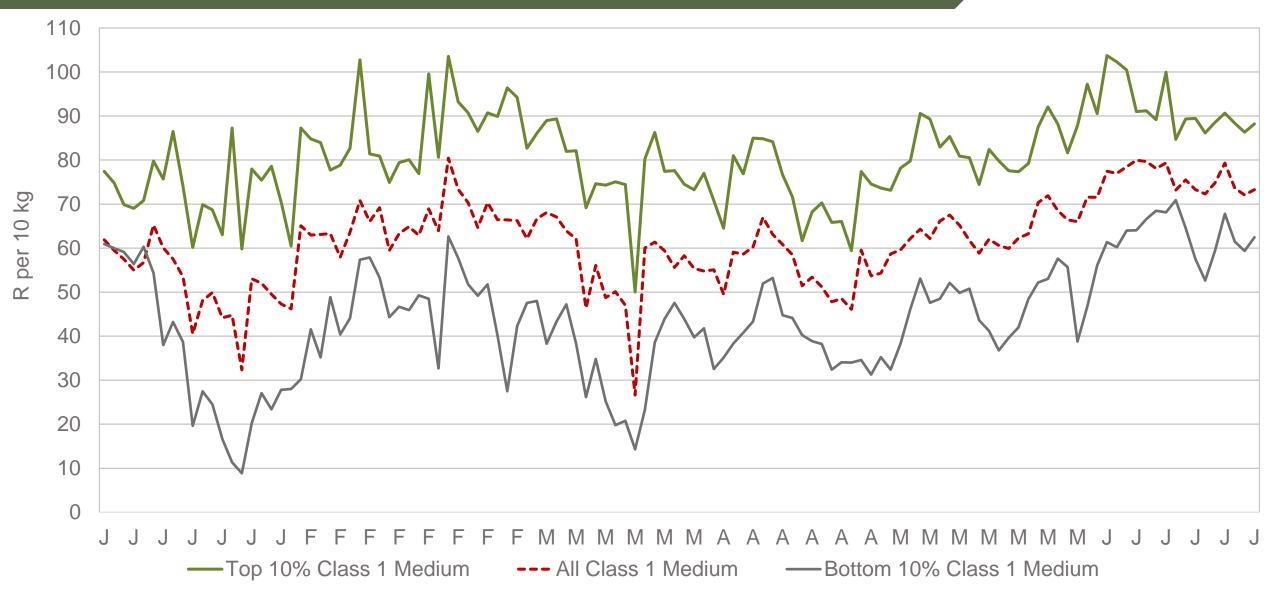
RSA daily Price versus Daily Available stocks (all classes & all sizes)





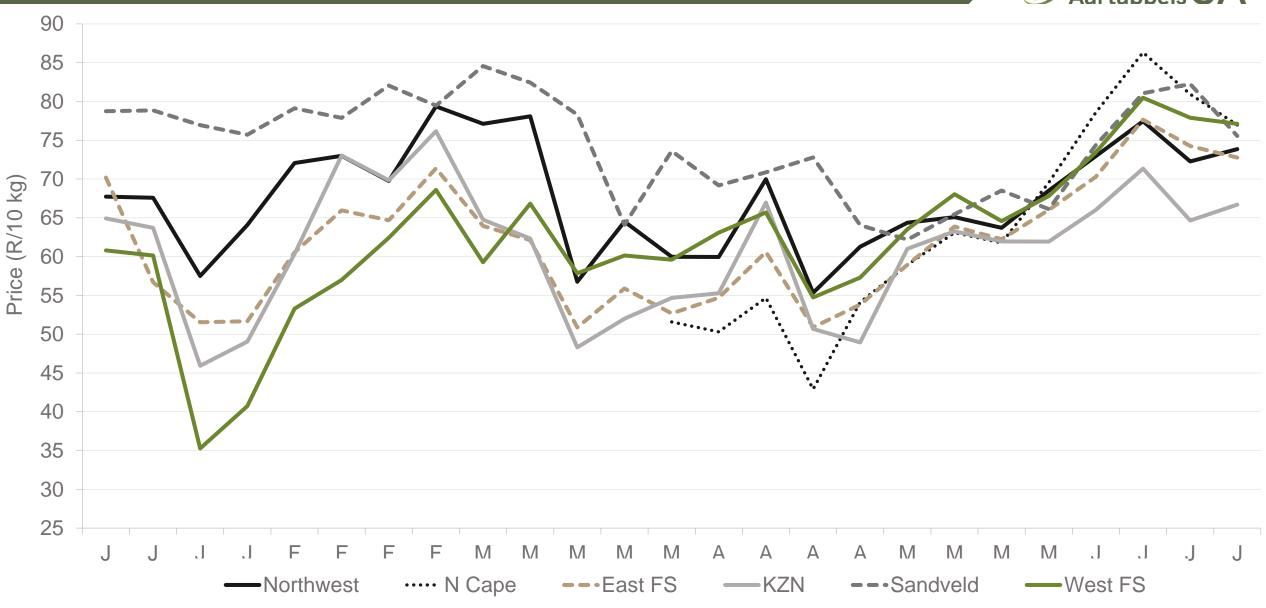
JHB market daily: Top 10% versus Bottom 10% prices – Class 1 Medium (Since January 2023)





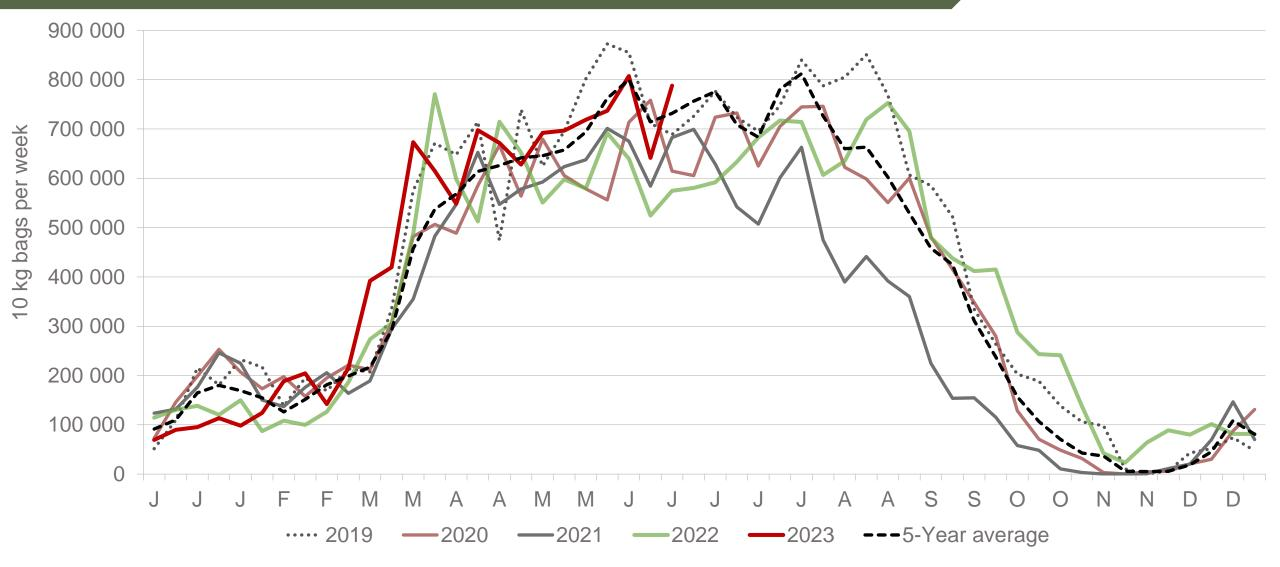
Average Class 1 Medium prices in regions





Western Free State: Amount of 10 kg bags per week sold on FPMs (all classes)

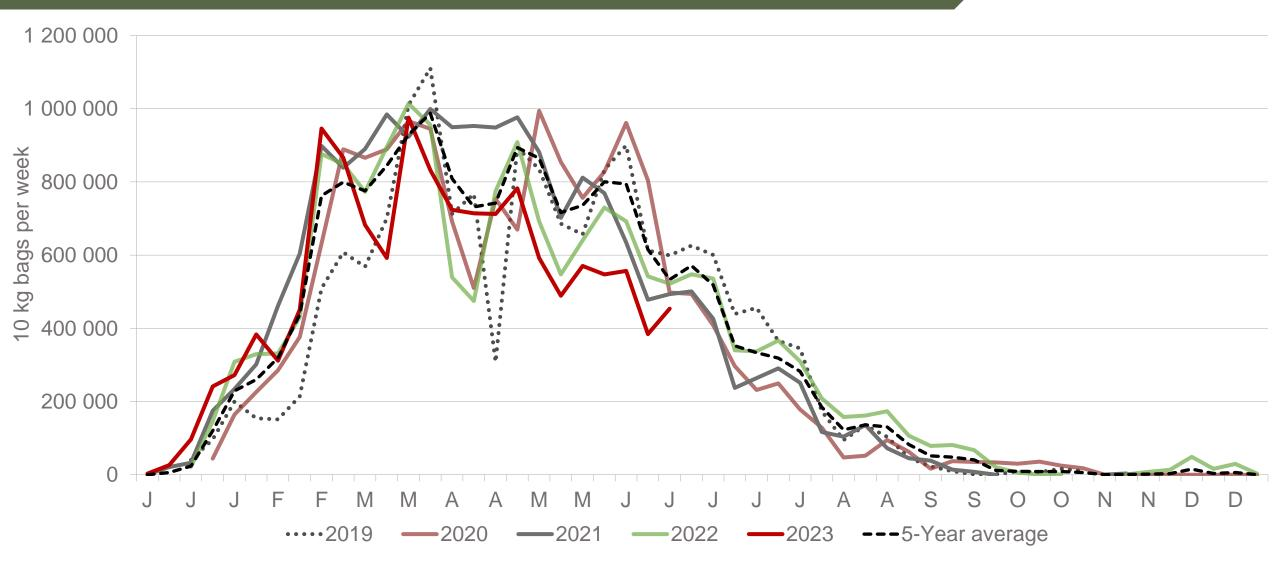




Sold 14% bags more than the same period of 2022 and 458 865 bags more than the 5-year average (2018 to 2022) of the first twenty-five weeks of each year.

Eastern Free State: Amount of 10 kg bags per week sold on FPMs (all classes)

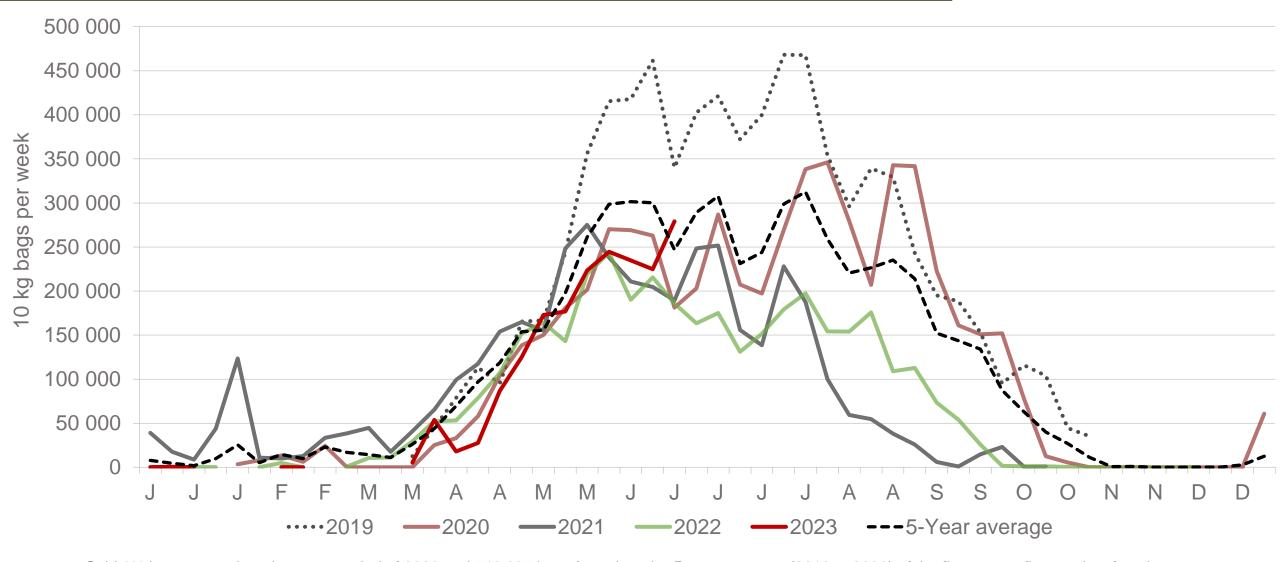




Sold 6% bags <u>less</u> than the same period of 2022 and 1 523 735 bags <u>less</u> than the **5-year average** (2018 to 2022) of the first twenty-five weeks of each year.

Northern Cape: Amount of 10 kg bags per week sold on FPMs (all classes)

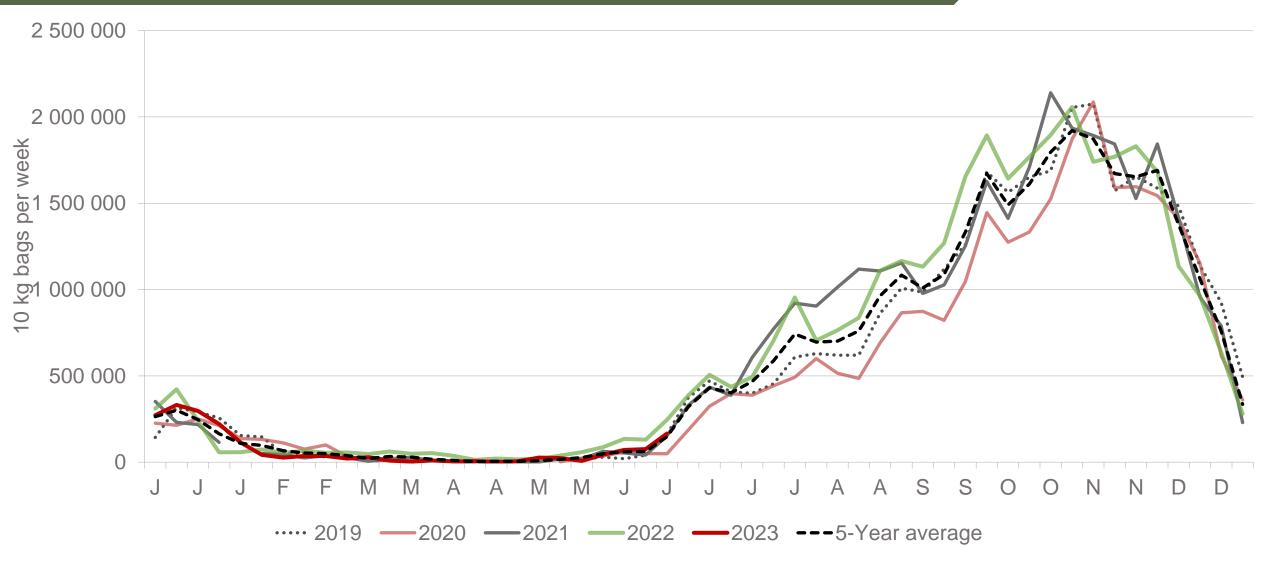




Sold 1% bags more than the same period of 2022 and 540 635 bags less than the 5-year average (2018 to 2022) of the first twenty-five weeks of each year.

Limpopo: Amount of 10 kg bags per week sold on FPMs (all classes)



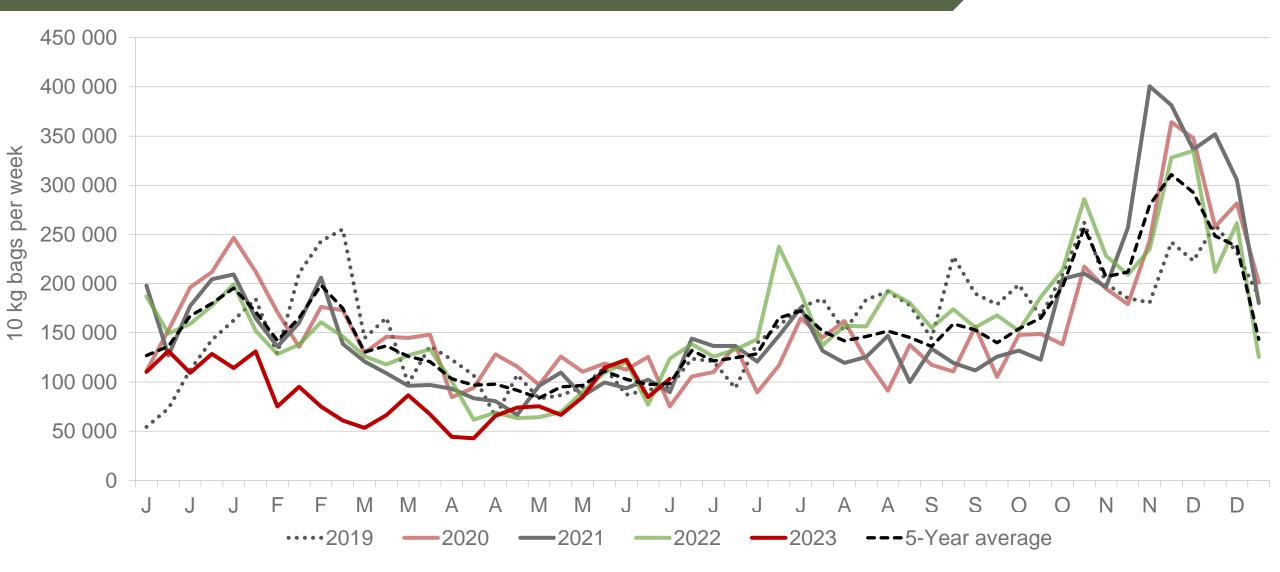


Sold 22% bags <u>less</u> than the same period of 2022 and 8 085 bags <u>less</u> than the **5-year average** (2018 to 2022) of the first twenty-five weeks of each year.

*Data disclaimer: Potatoes SA does not take responsibility for the accuracy or interpretation of company data re-purposed by 3rd parties

Sandveld: Amount of 10 kg bags per week sold on FPMs (all classes)

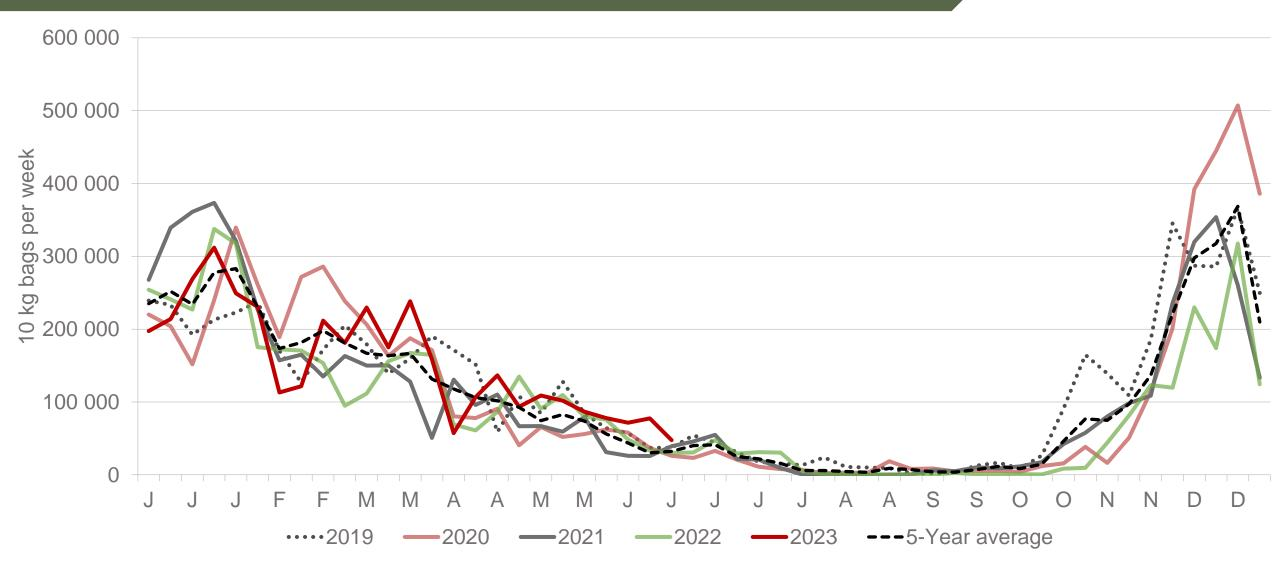




Sold 28% bags <u>less</u> than the same period of 2022 and 1 063 591 bags <u>less</u> than the **5-year average** (2018 to 2022) of the first twenty-five weeks of each year.

KwaZulu-Natal: Amount of 10 kg bags per week sold on FPMs (all classes)

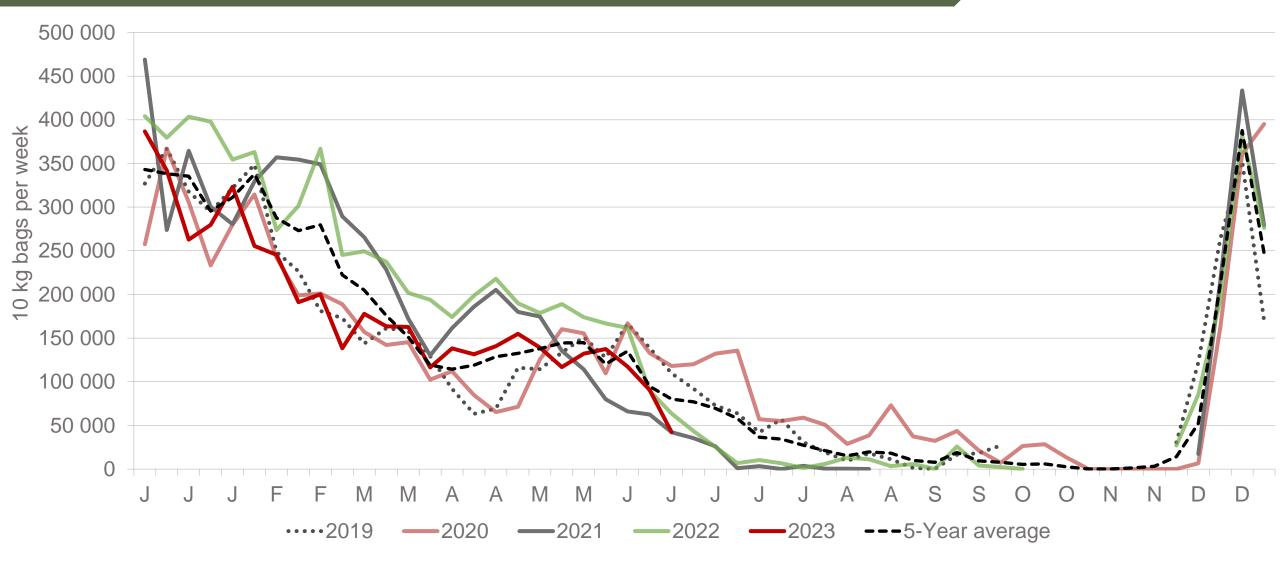




Sold 9% bags more than the same period of 2022 and 180 521 bags more than the 5-year average (2018 to 2022) of the first twenty-five weeks of each year.

North-West: Amount of 10 kg bags per week sold on FPMs (all classes)

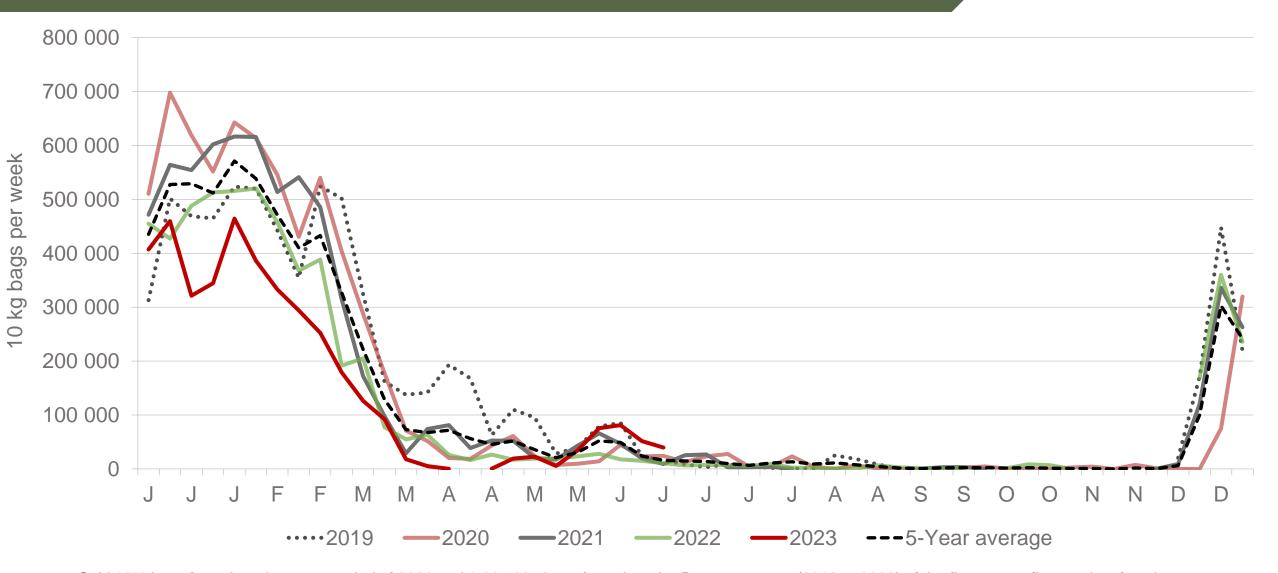




Sold 26% bags less than the same period of 2022 and 440 206 bags less than the 5-year average (2018 to 2022) of the first twenty-five weeks of each year.

South Western Free State: Amount of 10 kg bags per week sold on FPMs (all classes)

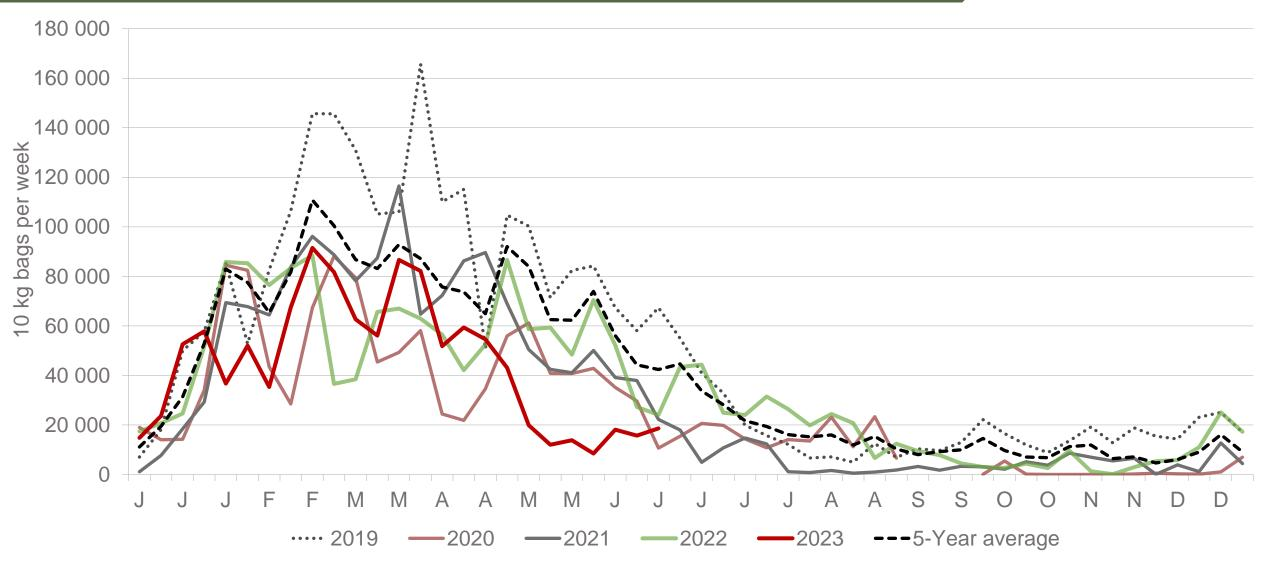




Sold 19% bags <u>less</u> than the same period of 2022 and 1 685 627 bags <u>less</u> than the **5-year average** (2018 to 2022) of the first twenty-five weeks of each year.

North Eastern Cape: Amount of 10 kg bags per week sold on FPMs (all classes)





Sold 19% bags <u>less</u> than the same period of 2022 and 598 259 bags <u>less</u> than the **5-year average** (2018 to 2022) of the first twenty-five weeks of each year.

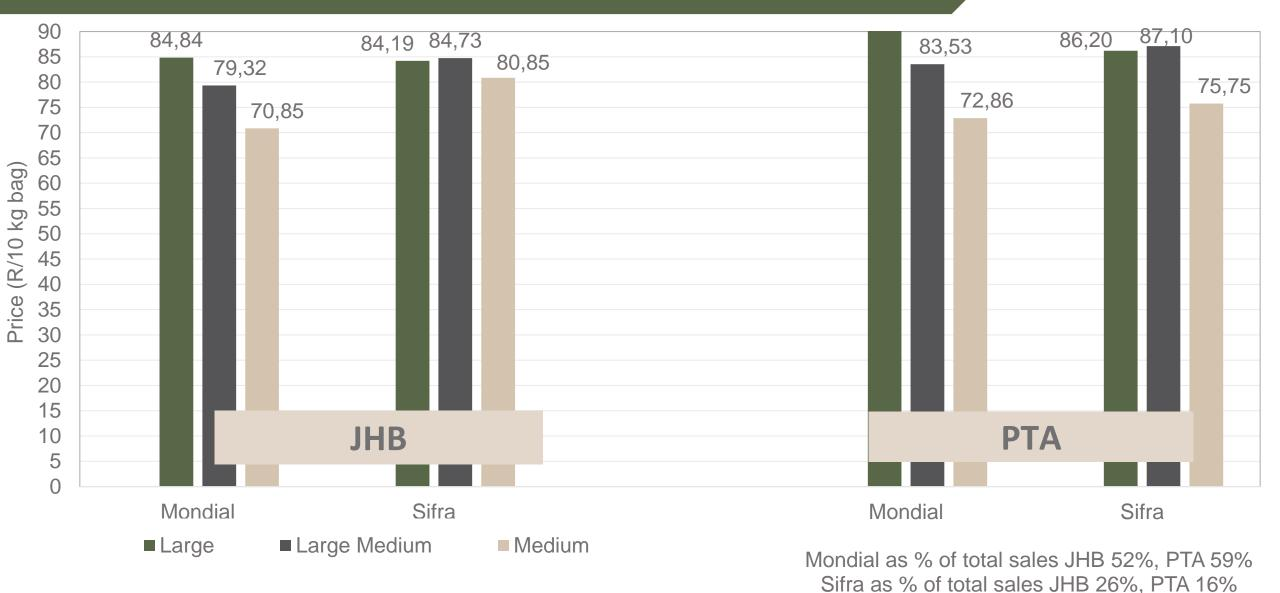
Average weekly prices and volumes for 10 kg bags of potatoes sold on selected markets from selected production regions



	We	estern F	ree Sta	te	Eastern Free State				Northern Cape				Limpopo				Sand	lveld		KwaZulu-Natal				All Regions	
VI 0	JOH		PRE		JOH		PRE		JOH		PRE		JOH		PRE		1	CAP		JOH		JR	All Markets		
Klas & Grootte	Volum	Prices	Volum	Prices	Yolum	Prices	Yolum	Prices	Yolum	Prices	Yolum	Prices	Volum	Prices	Volum	Prices	Volum	Prices	Volum	Prices	Volum	Prices	Volume	Prices	
aroomo	10kg	FV10kg	10kg	FV10kg	10kg	RV10kg	10kg	RV10kg	10kg	RV10kg	10kg	FV10kg	10kg	FV10kg	10kg	FV10kg	10kg	FV10kg	10kg	RV10kg	10kg	FV10kg	10kg	FV10kg	
1L	44 609	85,82	22 778	89,34	47 425	85,63	28 658	89,53	21 415	82,98	7 504	86,91	14 749	87,70	5 560	88,03	6 326	87,99	10 117	75,40	2 897	72,71	335 879	85,79	
1L/M	56 659	82,86	31 044	86,19	37 152	77,61	22 226	81,70	18 099	79,50	5 682	80,88	23 735	81,31	8 893	83,08	12 654	83,24	4 063	75,46	5 052	67,37	380 256	81,15	
1M	60 970	78,05	35 576	75,39	35 122	68,06	17 685	68,30	16 876	70,17	5 930	72,89	36 265	73,81	16 026	72,22	29 989	74,46		72,06	1 794	65,00	459 129	73,73	
18	12 910	56,39	2 957	54,21	6 596	52,31	1 884	42,54	505	45,85	202	43,97	13 310	56,03	3 960	50,71	16 126	45,88	-		-		94 078	52,67	
1S/M	25 336	65,63	6 869	62,12	6 162	59,74	4 275	57,52	1 752	57,65	1 315	56,44	8 220	61,80	3 800	65,07	4 783	60,37	651	60,64	-		117 663	63,16	
1XL	526	86,09	-		199	90,00	-		1 942	87,38	-		-		-		-		1 582	78,71	-		4 649	84,31	
1XS	5 339	51,12	-		2 606	38,80	-		-		-		5 506	52,52	-		-		-		-		13 831	49,10	
1XXS	-		-		-		-		-		-		605	54,84	-		-		-		-		605	54,84	
2L	7 813	75,75	10 060	81,38	16 829	76,25	10 626	84,59	6 351	72,96	3 238	79,78	2 256	77,15	661	78,79	979	80,86	459	65,82	163	68,96	106 840	77,06	
2L/M	8 015	73,14	10 046	78,45	6 369	69,57	3 767	76,55	3 925	69,59	3 686	76,01	2 487	68,03	1 274	76,39	4 531	77,14	220	63,41	1 249	59,86	89 535	73,23	
2M	15 194	66,35	11 538	67,97	9 638	60,68	4 396	67,62	10 604	63,39	3 172	69,87	2 083	62,88	751	60,66	7 511	68,35	600	40,83	999	53,57	127 569	64,06	
25	2 330	49,38	1 954	37,31	1 008	43,27	1 770	44,79	3 077	50,31	488	46,76	500	45,10	-		2 836	46,10	-		660	40,45	34 648	46,14	
2S/M	2 960	52,70		52,89	759	53,35	1 564	58,77	972	61,28	26	55,00	153	57,29	274	56,02	220	40,00	110	40,00	-		19 142	54,59	
2XL	531	76,71	-		1 107	80,45	-		28	76,25	-		-		-		-		-		-		1 886	78,70	
2XS	2 335	36,55	-		-		-		-		-		-		-	1	-		-		-		3 263	34,40	
2XXS	-		-		-		-		-		-		-		-		-		-		-		-		
3L	3 408	60,58	2 742	66,12	5 674	68,35	5 094	71,84	3 482	65,09	2 132	65,03	-		-		-		300	66,10	-		48 285	65,03	
3L/M	4 466	59,74	4 425	68,45	9 323	54,11	1 598	64,80	3 532	66,07	404	67,28	-		-]	220	60,00	-		199	58,29	46 626	60,37	
3M	15 999	49,64	3 712	54,47	4 495	51,07	1 596	51,12	2 606	47,20	1 012	55,05	220	50,00	-]	163	53,74	8	55,00	1 089	46,62	65 389	52,65	
3S/M	210	24,14	340	49,00	548	47,53	1 451	41,99	1 084	52,92	432	35,79	-		-		-		-		-		9 707	43,24	
3XS	-		-		-		-		-		-		-		-		-		-		-		246	20,30	
3XXS	-		-		-		-		-		-		-		-]	-		-		-		-		
4L	-		77	80,00	-		1 464	71,69	-		-		-		-		-		-		-		3 884	62,53	
4L/M	-		-		-		840	69,29	-		-		-		-		-		-		145	50,00	1 814	57,32	
4M	-		330	48,48	-		846	53,52	-		-		-		-		-		_		62	45,00	4 007	39,75	
48	-		-		-		-		-		-		_		_		42	8,05	-		_		152	16,63	
4S/M	-		-		-		-		-		-		-		-		-		-		-		193	19,35	
Total	269 610	73,61	149 215	76,45	191 792	72,22	111 143	75,89	96 800	72,12	35 333	75,06	110 089	72,60	42 500	73,14	95 071	65,73	20 065	73,14	15 189	61,92	1 998 876	72,18	

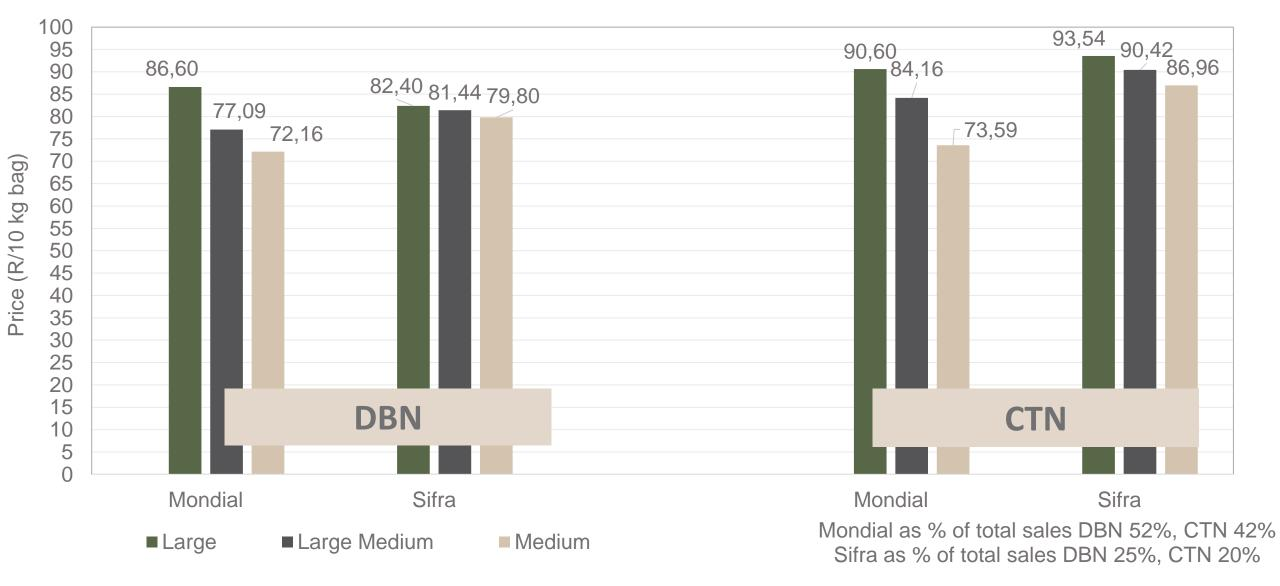
PTA & JHB markets: Average Prices - Different Sizes (only 10 kg bags)





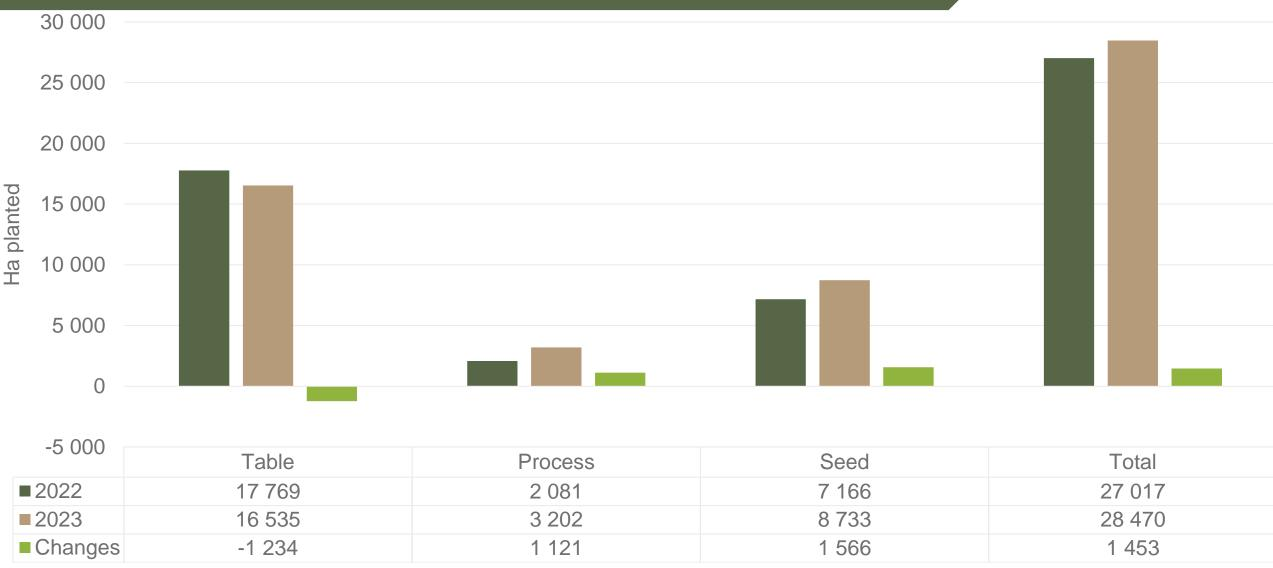
DBN & CTN markets: Average Prices - Different Sizes (only 10 kg bags)





Hectares planted to date for season 2023 versus 2022





Regions finished planting: Northern Cape early, North West main, Eastern Free State main, Ceres main, North Eastern Cape, KZN summer, Northern Cape main * To be confirmed, Western FS, North West late harvest *To be confirmed, Sandveld summer and South Western Free State harvest

